

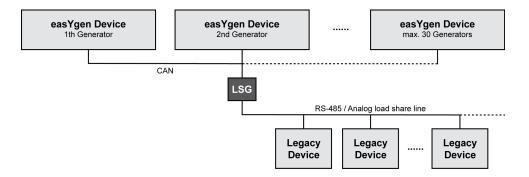


Load Share Gateway (LSG)

DESCRIPTION

The Load Share Gateway (LSG) is a next generation communication converter specifically designed to operate the easYgen-2000 / easYgen-3000 Series and legacy devices (RS-485 bus or analog load share line coupled) in one single load share network.

Example:



FEATURES

- Easy and direct configuration via easYgen
- Converts CAN bus loadshare information into RS-485 data
- Converts CAN bus loadshare information to analog load share line
- Several analog load share line voltage ranges are selectable for a variety of analog load share devices
- Status LEDs for CAN & RS-485 communciation are present
- Robust industrial grade metal housing
- LSG is visualized on the sequencing display screens on the easYgen

Technical requirements

The Load Share Gateway (LSG) works only in combination with:

- easYgen-3100/3200 (Package P2 Software Version 1.12xx & 1.13xx)
- easYgen-3100/3200 (Software Version 1.15xx or higher)
- easYgen-3400/3500 (Software Version 1.17xx or higher)
- easYgen-2000 Series

- Ideal communication converter between easYgen-2000/3000 and legacy analog load share networks
- Easy and direct configuration via easYgen-2000/3000
- Preconfigured operating modes for legacy Woodward and third party devices
- Robust industrial grade aluminium housing
- CAN-to-RS-485 load share line gateway
- CAN-to-analog load share line gateway
- CE marked

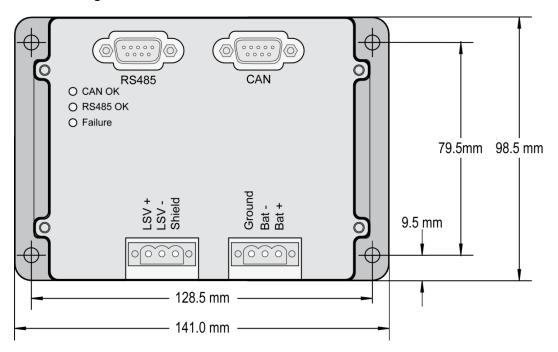
SPECIFICATIONS

Power supply	12/24 Vdc (8 to 40 Vdc)
	max. 3 W
Ambient temperature (operation).	20 to 70 °C / -4 to 158 °F
Ambient temperature (storage)	30 to 80 °C / -22 to 176 °F
Ambient humidity	.60°C, 95% RH non-condensing, 5 days
•	IEC 60068_2-30 Test Dh

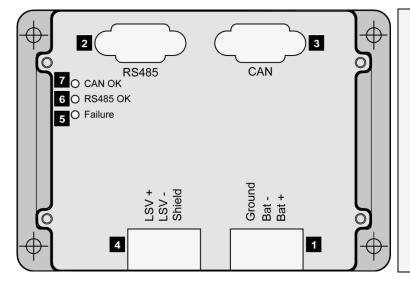
Housing		
		Aluminium
Dimensions	WxHxD.	141 × 98.5 × 21 mm
Connection		screw/plug terminals 2.5 mm²
Protection system		IP20
Weight		approx. 280 g
		tested according to applicable FN guidelines

DIMENSIONS

Metal housing

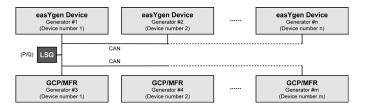


TERMINAL DIAGRAM

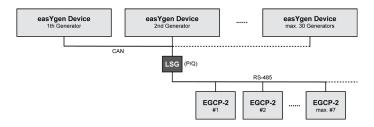


- 1. Power terminal block socket
- 2. RS-485 connector
- 3. CAN connector
- 4. Analog terminal block socket
- 5. Error indication LED
- 6. RS-485 / GCP/MFR CAN / Analog Status Indicator
- 7. easYgen (CAN) Communication Status LED

easYgen connected to GCP-2x/GCP-3x/MFR2/MFR3x (CAN)



easYgen connected to EGCP-1 + EGCP-2 (CAN/RS-485)

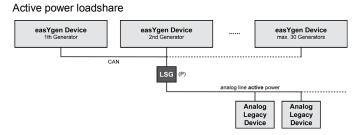


easYgen connected to legacy device (CAN/Analog)

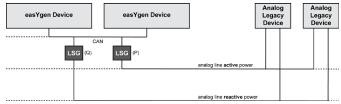
There are two application scenarios possible:

- Examples A shows the applications with one LSG for all easYgen devices
- Examples B shows the applications with one LSG for each easYgen devices

Example A

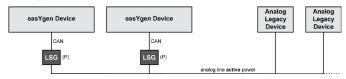


Active and reactive power loadshare

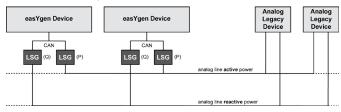


Example B

Active power loadshare



Active and reactive power loadshare





CONTACT

North & Central America

+1 970 962 7331 Tel.: ${\color{red} \boxtimes} \underline{SalesPGD_NA} \underline{AandCA@woodward.com}$

South America

Tel.: +55 19 3708 4800 SalesPGD_SA@woodward.com

Europe

Tel. Stuttgart: +49 711 78954 510 Tel. Kempen: +49 2152 145 331 SalesPGD_EUROPE@woodward.com

Middle East & Africa

+971 2 6275185 SalesPGD_MEA@woodward.com

Russia

Tel.: +7 812 319 3007 SalesPGD_RUSSIA@woodward.com

China

Tel.: +86 512 8818 5515 SalesPGD CHINA@woodward.com

India

Tel.: +91 124 4399 500 SalesPGD_INDIA@woodward.com

ASEAN & Oceania

+49 711 78954 510 SalesPGD_ASEAN@woodward.com

www.woodward.com

Subject to alterations, errors excepted.

Subject to technical modifications.

This document is distributed for informational purposes only. It is not to be construed as creating or becoming part of any Woodward Company contractual or warranty obligation unless expressly stated in a written sales contract.

We appreciate your comments about the content of our publications. Please send comments including the document number below to stgt-doc@woodward.com

© Woodward

All Rights Reserved

FEATURES OVERVIEW

	Model	Load Share Gateway (LSG)
Supported devices		
Woodward EGCP-1 / EGCP-2		RS-485 (P & Q) ¹
Woodward SPM-D11		$R^2 = 4.99k$
		$P^3 = 0 - 4V (0 \text{ to } 100\%)$
		$\mathbf{Q}^4 = 0 - 5V (-85 \text{ to } +85\%)$
MFR 15 SYN		R = 4.99k
		P = 0 - 4V (0 to 100%)
Woodward 2301 A		R = 54.90k
Ostoroviller LOM		P = 0 - 3V (0 to 100%)
Caterpillar LSM		R = 25.00k
Cummins		P = 0 - 3V (0 to 100%) R = 5.00k
PCC 3100; PCC 3200; PCC 3201; PCC 3300		P = 0 - 2.5V (-14.1 to +121.9%)
		Q = 0 - 2.5V (-14.1 to +125.3%)
POW-R-CON		R = 20.67k
1 311 11 3311		P = 0 - 5V (0 to 100%)
Prepared ⁵		R = 25.00k
		P = -5 - +5V (0 to 100%)
Prepared ⁵		R = 25.00k
		P = 0 - 7V (0 to 100%)
GCP/MFR		CAN (P & Q) ¹ – easYgens and
		GCP/MFR share the same CAN
		bus
I/Os		
CAN bus load share line		✓
Analog load share line		√
RS-485 load share line		√
LED for CAN Status		√
LED for RS485/Analog line Status		√
LED for bus failure visualization		✓
Listings/Approvals		
CE Marked		√
Part Numbers		
Active power load share gateway (P) ³	/N 8444-	1075
Re-active power load share gateway (Q) ⁴	/N 8444-	1074

Operation mode supports one LSG device. This single device is able to share P and Q.

² R = Resistance
³ P = Active power load share line range
⁴ Q = Reactive power load share line range

⁵ For Load Share devices that meet the specifications shown in the table above.